

A Reliable Country that Respects the People A Fair Society that Focuses on Human Rights & Public Welfare





The MOJ's 2020 Korea Immigration and Integration Program Student Guide to a Webinar Online Class

> April 14 2020 Immigration Integration Division

**Ministry of Justice** 

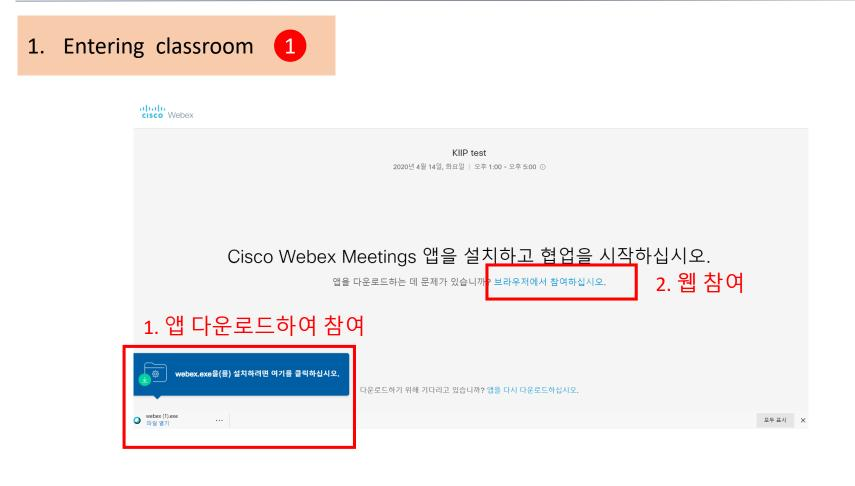


# 1. Entering classroom 1

	x 미팅 초대장: KIIP test ☞
▲ 보낸사람 받는사람	
04.14	KIIP test 2020.04.14(화) 오후 01:00 - 오후 05:00 (GMT+09:00[Asia/Seoul]) https://meetingsapac7.webex.com/
	✓ 수락 ? 미정 × 거절
	로 응답하시면 보낸 사람의 연락처가 내 주소록에 추가되고, 앞으로는 이 사람이 보낸 초대 일정이 내 캘린더에 자동 등록됩니다.
++++ 84 01+1	관계없이 모든 초대 일정을 내 캘린더에 자동 등록하고 싶다면,[ <u>캘린더 &gt; 환경설정</u> ] 에서 초대받은 일정의 자동 등록 설정을 변경 가능합 -
0.0000-000	
▲ ║ 일반 첨	<b>부파일 1개 (6KB)</b> 모두 저장
	부파일 1개 (6KB) 모두 저장 sbex_Meeting.ics 6KB
	bex_Meeting.ics 6KB
E 💿 We	opex_Meeting.ics 6kB 이 이 Webex 미팅에 참여하도록 초대합니다.
. ▲ We	obex_Meeting.ics 6KB 이 이 Webex 미팅에 참여하도록 초대합니다. 번호 (액세스 코드): 576 22
. ▲ We	opex_Meeting.ics 6kB 이 이 Webex 미팅에 참여하도록 초대합니다.
▲ ▲ ₩	abex_Meeting.ics 6KB 이 이 Webex 미팅에 참여하도록 초대합니다. 번호 (액세스 코드): 576 22 비밀번호: zHPycbu 284 - 비디오 시스템에서)
● ● ● ● ● ● ● ● ● ● ● ● ● ● ● ● ● ● ●	obex_Meeting.ics 6KB 이 이 Webex 미팅에 참여하도록 초대합니다. 번호 (액세스 코드): 576 22 비밀번호: zHPycbu 284 - 비디오 시스템에서) 2일, 목요일, 금요일마다 발생함 2020 년 4 월 14 일 (2020 년 6 월 30 일 까지 - 13:00-17:00, (UTC
● ● ● ● ● ● ● ● ● ● ● ● ● ● ● ● ● ● ●	abex_Meeting.ics 6KB 이 이 Webex 미팅에 참여하도록 초대합니다. 번호 (액세스 코드): 576 22 비밀번호: zHPycbu 284 - 비디오 시스템에서)
● ● ● ● ● ● ● ● ● ● ● ● ● ● ● ● ● ● ●	obex_Meeting.ics 6KB 이 이 Webex 미팅에 참여하도록 초대합니다. 번호 (액세스 코드): 576 22 비밀번호: zHPycbu 284 - 비디오 시스템에서) 2일, 목요일, 금요일마다 발생함 2020 년 4 월 14 일 (2020 년 6 월 30 일 까지 - 13:00-17:00, (UTC

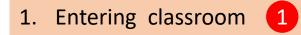
Your teacher will send you a text. Then Click Join meeting button. It will direct you to the classroom homepage.





Download and set up the application or log in to our website to join our class.



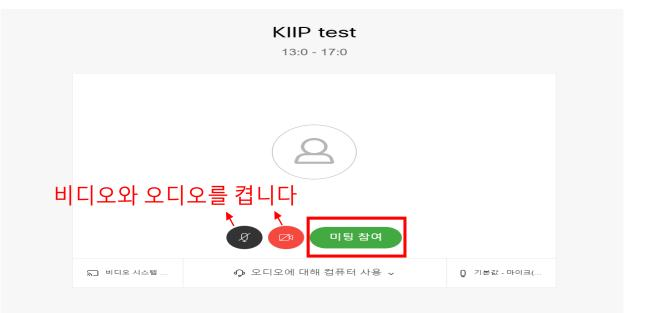


오후 1:00 - 오후 5:00	
귀하의 정보 입력	
귀하의 성명	
이메일 주소	
다음	
이미 계정이 있습니까? 로그인	
로그인할 수 있는 추가 방법	
GIG	

Fill out your name and email address. (The name must match the name on your Alien Registration Card.) Or If you're already signed in, just simply log in.





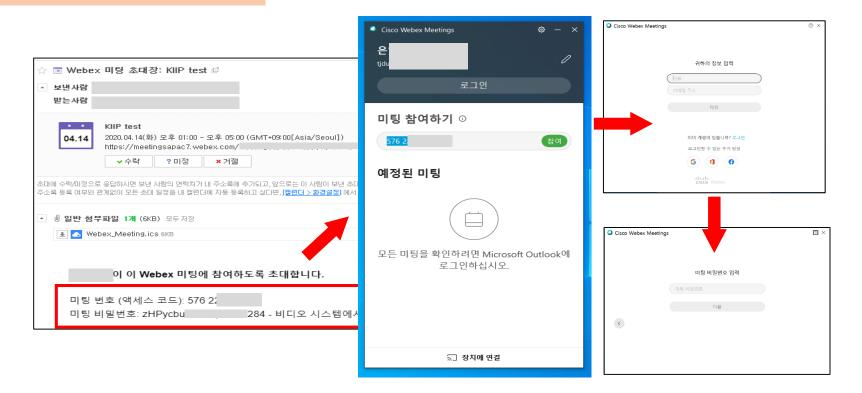


Join our class with video and audio

by clicking the Join meeting button.



1. Entering classroom (2)



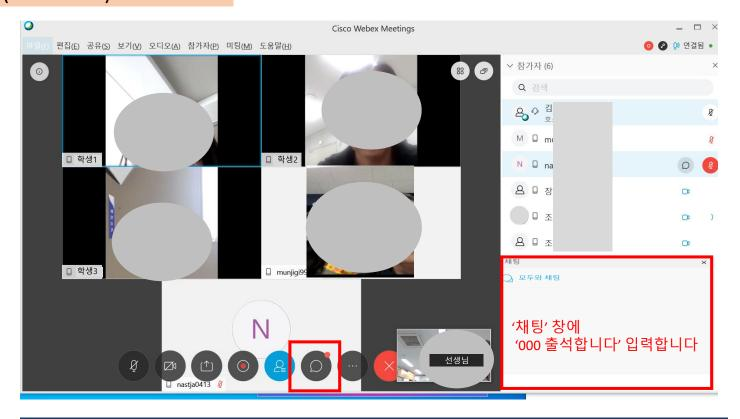
If you've downloaded the Webex application,

enter the Meeting Number and Meeting Password

from the email invite.



# 2. Joining the classroom (PC screen)



Click the **'Chat'** button , type in your name and

send a message in the group chat room to confirm your attendance.



# 3. Tool Bar Functions (PC screen)

 $\sim$ 

# 1 2 3 4 5 6 7 8 (2) (2) (2) (2) (2) (2) (2) (2)

( <b>1</b> )	Mute/un-mute	You can unmute your audio.
--------------	--------------	----------------------------

(2) Video You can stop your video feed. But you must keep your video turned o	d on during class.
---	--------------------

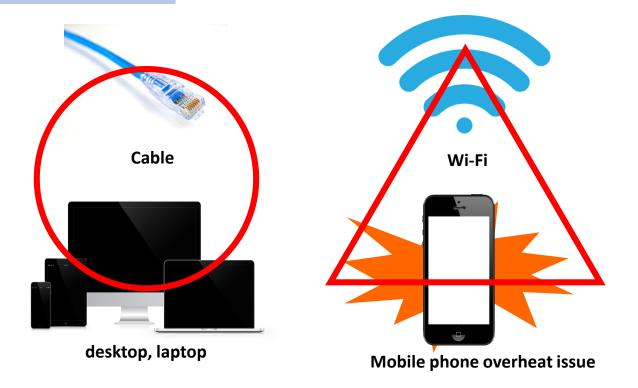
- (3) Sharing Content You can share your screen or class materials with other participants.
- (4) Recording Do not record your classes. If you record, film and distribute without your teacher's permission, you may be punished or / expelled from our program.
- (5) participant You can see the participants list.
- 6 Chatroom You can ask questions to your teacher during class. But a private chat with other participants are not allowed.
- **(7)** More functions Adjust your video or audio.
- 8 Leave the meeting Lets you end or leave the meeting. Note! Leaving the meeting or your seat without notice is deemed absent.



Ministry of Justice



#### 1. Technical Requirements



Recommend to use a wired connection and a desktop or a laptop. Please check your Wi-Fi connection if you experience choppy or distorted audio and video.

Mobile phone is not recommended as prolonged use for online courses can overheat your phone.

#### 2. Use earphones or headsets



Make sure your headsets or earphones have a built-in microphone.



#### 3. Where to take online class



You should take online classes at your home or quiet places without disturbance. Please do not take classes in a public space such as café , internet café. Note! Taking classes in a public space will not be acknowledged as attendance.



#### 4. Where to take online class





Our ground rule is to take classes at a certain place.

You should not take classes while being on transportation such as taxi, subway or train. Note! Taking classes from overseas is not acknowledged as attendance.



# 5. Be focused!





Please put your phone on silent mode.

Please do not use internet or chat during class.



#### 6. Be focused!



You should not leave your seat without notice during class. Leaving your seat for a long period of time will not be acknowledged as attendance.



7. Be considerate of others!



Please take your online class at your home or in a quite place. If you attend online classes while being with your friends or family members, your teacher might ask you to leave the class.



#### 8. Be considerate of others!




No Food or Chewing gum allowed!

(Water or other drinks Only)



#### 9. Be considerate of others!





# Be mindful of your clothing.

Please be considerate of other students.



### 10. Ground Rules



No student is allowed to record class or taking pictures of the class materials. No student is allowed to record or film without teacher's permission. If you do, you might get expelled from the program.



# 11. Ground Rules





#### Be punctual.

Get prepared for class.





A Reliable Country that Respects the People A Fair Society that Focuses on Human Rights & Public Welfare



# - The End-Thank you

April 14 2020 Immigration Integration Division